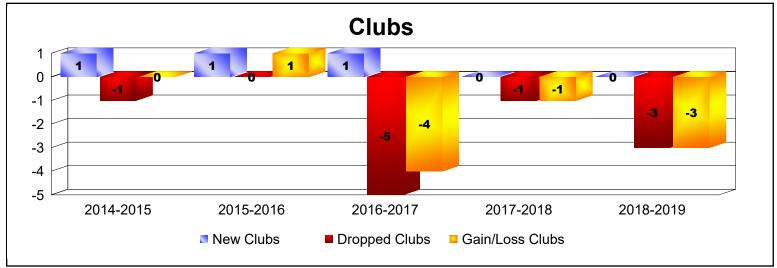
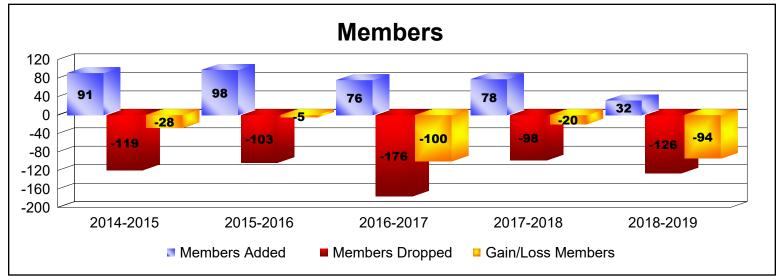
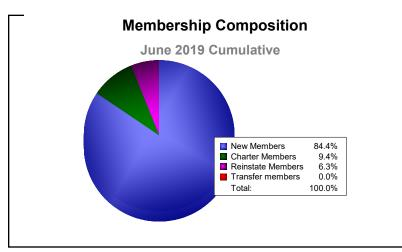
District O 4

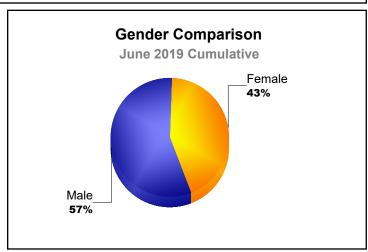
As of June 2019 Cumulative

Year	New Clubs	Dropped Clubs	Gain/ Loss Clubs	New Members	Charter Members	Reinstate Members	Transfer Members	Total Member Added	Total Members Dropped	Gain/ Loss Members
2014-2015	1	-1	0	65	22	1	3	91	-119	-28
2015-2016	1	0	1	76	20	2	0	98	-103	-5
2016-2017	1	-5	-4	50	22	1	3	76	-176	-100
2017-2018	0	-1	-1	71	1	0	6	78	-98	-20
2018-2019	0	-3	-3	27	3	2	0	32	-126	-94
Average	1	-2	-1	58	14	1	2	75	-124	-49









MBR0065 Page 1 of 1 10/23/2019 1:29:27PM